

SUBMITTAL DATA

GWH(07)ATA-D3DNA3A/I for Use with Multi GEN2 and Ultra Heat 7000 BTU/H Wall Mounted Unit

Job Name	Location	Date
Purchaser	Engineer	
Submmited to Unit Designation	For Schedule No.	
Grand		GOOD TRANSPORT OF THE PARTY OF
YAP1FB2F	GWH(07)ATA-D3DNA3A/I	XE71 (Optional)

GENERAL FEATURES

- High Efficiency DC Inverter Technology
- Compact and Quiet Design
- Auto-Clean Function
- Wireless Remote with LCD Display
- Wired Controller Options
- 10 Years Parts Warranty

- Wi-Fi Included
- Low Ambient Cooling Based on Outdoor Unit Performance
- Low Ambient Heating Based on Oudoor Unit Performance
- Coil (Indoor and Outdoor) Copper Tube / Aluminum Fin
- Blue Colored Fin 500 Hrs Salt Spray Tested

SPECIFICATIONS, FEATURES & FUNCTION SUMMARY

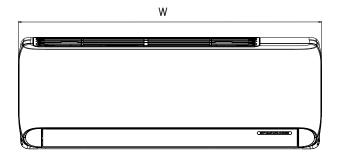
SPECIFICATIONS	GWH(07)ATA-D3DNA3A/I		FEATURES & FUNCTIONS SUMMARY	GWH(07)ATA-D3DNA3A/I	
System Type		HE	AT PUMP		
SYSTEM PERFORMA	NCE			SYSTEM FEATURES	
Cooling	Nominal	Btu/h	7000	Wired Controller Interface (XE71)	Yes
	Capacity @95°	F Btu/h		WiFi Included	Yes
Heating	Nominal	Btu/h	8000	Indoor Fan Type	Crossflow
	Capacity @5°F	Btu/h		Multi Fan Speeds	4 Speeds
	Capacity @17°F	Btu/h		Indoor Unit Display	Yes
	Capacity @47°	F W		Auxilary Electrical Heater	No
SEER2				Ventilation (Outdoor Air)	No
EER2			System Performance Based on the Connected Outdoor Unit Performance	REMOTE CONTROLLER FUNCTIONS	
HSPF2				Auto Mode	Yes
COP @5°F				Auto Fan	Yes
COP @47°F				Manual Horizontal Swing	Yes
Cooling Temperature Range °F		°F		Auto Swing (Vertical Auto Swing)	Yes
Heating Temperature Range °F		°F		Clock on Remote Controller	Yes
Refrigerant Type			R410A	Dry Mode	Yes
INDOOR UNIT G		GW	H(07)ATA-D3DNA3A/I	Dry Anti-Mildew (X-Fan) Mode	Yes
Air flow (Min-Max)		CFM	135 - 205	Energy Saving Mode	Yes
Sound Pressure Level (Min - Max) de		dB(A)	24 - 39	Dirty Filter Alert	No
Dehumidification pt/h		pt/hr	1.27	I Feel Function	Yes
External Dimensions (WxHxD) in		in	27-7/8 x 10-1/4 x 7-5/16	Lock on Remote Controller	Yes
Package Dimension (W x H x D) in		in	29-5/8 x 13-1/16 x 10-3/16	Quiet Mode	No
Net Weight lbs		lbs	15.4	Room Temperature Display	Yes
Gross Weight lbs		lbs	18.7	Sleep Mode	Yes
REFRIGERANT PIPIN	G			Timer Mode	Yes
Gas) - Flared Connections		l -	1/4 - 3/8	Turbo Mode	Yes
			.,, .	Display On/Off Control	Yes
ELECTRICAL				Freeze Guard Mode (46°F)	Yes
Power Supply		208 - 230V / 1Ph /60Hz (Powered by the Outdoor Unit)		Display On/Off Control	Yes

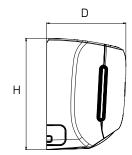
DIMENSIONS & CLEARANCES

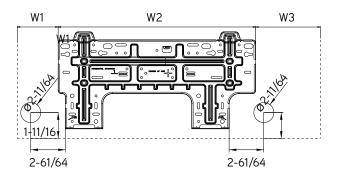
INDOOR UNIT

Unit: inch

OTIIL. IIICII					
GWH(07)ATA-D3DNA3A/I					
	DIMENSIONS				
W	27-7/8				
Н	10-1/4				
D	7-5/16				
W1	3-25/32				
W2	18-5/32				
W3	5-15/16				







INDOOR UNIT Minimum clearence

