

SUBMITTAL DATA

GWH18ATDXD-D3DNA1A/I for Use with Multi GEN2 and Ultra Heat 18000 BTU/H Wall Mounted Unit

Job Name	Location	Date
Purchaser	Engineer	
Submmited to Unit Designation	For Schedule No.	
Company Com		GONCION TOP OUCH
YAP1FB2F	GWH18ATDXD-D3DNA3A/I	XE71 (Optional)

GENERAL FEATURES

- High Efficiency DC Inverter Technology
- Compact and Quiet Design
- Auto-Clean Function
- Wireless Remote with LCD Display
- Wired Controller Options
- 10 Years Parts Warranty

- Wi-Fi Included
- Low Ambient Cooling Based on Outdoor Unit Performance
- Low Ambient Heating Based on Oudoor Unit Performance
- Coil (Indoor and Outdoor) Copper Tube / Aluminum Fin
- Blue Colored Fin 500 Hrs Salt Spray Tested

SPECIFICATIONS, FEATURES & FUNCTION SUMMARY

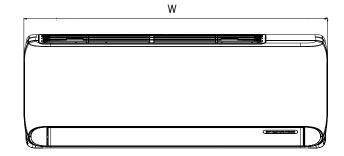
SPECIFICATIONS		GWH ⁻	I8ATDXD-D3DNA3A/I	FEATURES & FUNCTIONS SUMMARY	GWH18ATDXD-D3DNA3A/I
System Type	HEAT PUMP				
SYSTEM PERFORMAN	ICE			SYSTEM FEATURES	
Cooling	Nominal	Btu/h	17600	Wired Controller Interface (XE71)	Yes
	Capacity @95°F	Btu/h		WiFi Included	Yes
Heating	Nominal	Btu/h	19100	Indoor Fan Type	Crossflow
	Capacity @5°F	Btu/h		Multi Fan Speeds	4 Speeds
	Capacity @17°F	Btu/h		Indoor Unit Display	Yes
	Capacity @47°F	W		Auxilary Electrical Heater	No
SEER2				Ventilation (Outdoor Air)	No
EER2				REMOTE CONTROLLER FUNCTIONS	
HSPF2 COP @5°F COP @47°F			System Performance Based	Auto Mode	Yes
			on the Connected Outdoor Unit	Auto Fan	Yes
			Performance	Manual Horizontal Swing	Yes
Cooling Temperature Range		°F		Auto Swing (Vertical Auto Swing)	Yes
Heating Temperature Range		°F		Clock on Remote Controller	Yes
Refrigerant Type			R410A	Dry Mode	Yes
INDOOR UNIT			GWH18ATDXD-D3DNA3A/I	Dry Anti-Mildew (X-Fan) Mode	Yes
Air flow (Min-Max)		CFM	283 - 618	Energy Saving Mode	Yes
Sound Pressure Level (Min - Max)		dB(A)	32 - 50	Dirty Filter Alert	No
Dehumidification		pt/hr	3.8	I Feel Function	Yes
External Dimensions (WxHxD)		in	37-1/8 x 13-1/8 x 9-11/16	Lock on Remote Controller	Yes
Package Dimension (W x H x D)		in	39-7/16 x 15-15/16 x 12-11/16	Quiet Mode	No
Net Weight		lbs	28.7	Room Temperature Display	Yes
Gross Weight		lbs	34.2	Sleep Mode	Yes
REFRIGERANT PIPING	i			Timer Mode	Yes
Line Set Sized by the Indoor Unit (Liquid -		in	in 1/4 - 1/2	Turbo Mode	Yes
Gas) - Flared Connections			η . η=	Display On/Off Control	Yes
ELECTRICAL		08 - 230V / 1Ph /60Hz (Powered by the Outdoor Unit)		Freeze Guard Mode (46°F)	Yes
Power Supply				Display On/Off Control	Yes

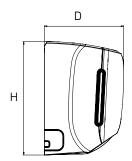
DIMENSIONS & CLEARANCES

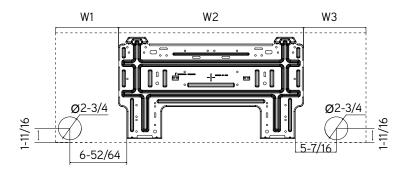
INDOOR UNIT

Unit: inch

Onit. inch	
W	37-1/8
Н	13-1/8
D	9-11/16
W1	7-35/64
W2	22-3/32
W3	7-31/64







INDOOR UNIT Minimum clearence

